### Model No. 4 Vertical Mixer

9" Screw Feeder Inlet 69196-H15400, May 1999 (#72-200-60-12)

#### The Model Number 4 Kelly

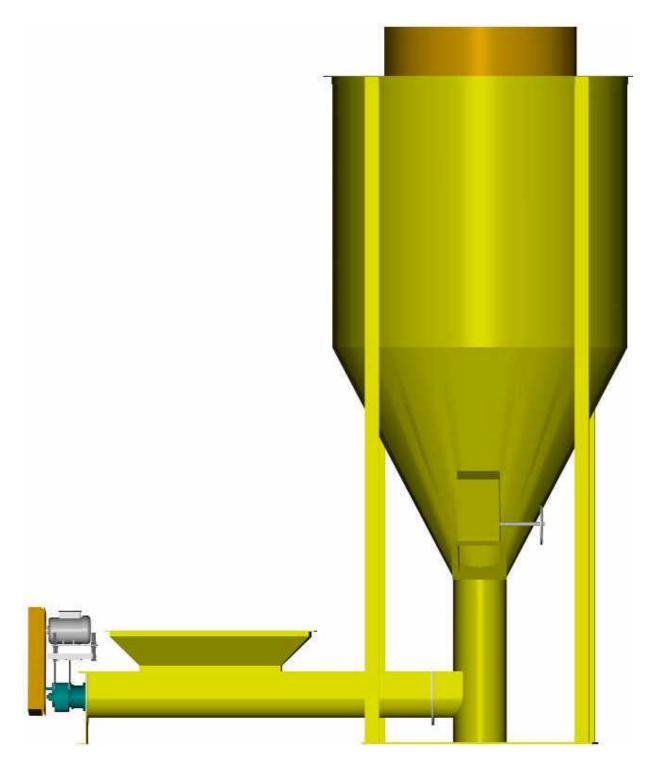
**Duplex Vertical Mixer** has a gross vessel capacity of 200 cubic feet and a nominal batch working capacity of 170 cubic feet. This mixer features a 60 degree cone, a 12 inch diameter stepped pitch internal mixing spiral, a 10" rack and pinion discharge gate at 41" discharge height and a 10 HP motor and V-belt drive. The mixer is loaded at floor level with a 9" screw feeder featuring a 24" x 48" inlet hopper 28" above floor level.

Material to be mixed can be introduced through the screw feeder or through the mixer top cover. Mixing action occurs when the internal spiral conveyor lifts material to the top of the inside tube and blends existing material with new material in the cone, downtube and inside tube. At the top material is distributed in a 360 degree pattern by a distribution flinger at the top of the spiral. Gravity action inside the mixer body allows material to flow from top to bottom while gentle mixing occurs.

Safe operations are profitable operations. Write or phone today for your free copy of our publication #369: KELLY DUPLEX PROCESSING MACHINERY HAZARD WARNINGS.

### Model No. 4 Vertical Mixer

9" Screw Feeder Inlet 69196-H15400, May 1999 (#72-200-60-12)



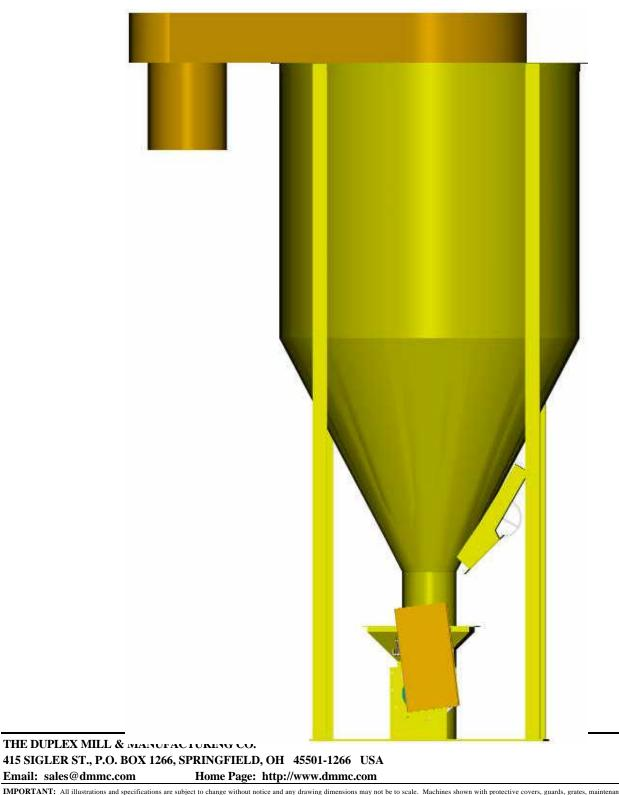
### THE DUPLEX MILL & MANUFACTURING CO.415 SIGLER ST., P.O. BOX 1266, SPRINGFIELD, OH45501-1266USAEmail: sales@dmmc.comHome Page: http://www.dmmc.com

TEL: 937/325-5555 FAX: 937/325-0859 FAX: 937/325-2229

IMPORTANT: All illustrations and specifications are subject to change without notice and any drawing dimensions may not be to scale. Machines shown with protective covers, guards, grates, maintenance panels or interlocking limit switches removed are for illustrative purposes only. All protective devices must be in place before power is connected to machine and before operation. All sales are subject to our prevailing terms and General Conditions of Sale. See DMMC #1281-9. SAFETY IS EVERYONE'S BUSINESS! Safe operations are profitable operations. Write or phone today for your free copy of our publication #369: KELLY DUPLEX PROCESSING MACHINERY HAZARD WARNINGS. **6** The Duplex Mill & Mfg. Co., 1998
Page 2 of 8

### Model No. 4 Vertical Mixer

9" Screw Feeder Inlet 69196-H15400, May 1999 (#72-200-60-12)




TEL: 937/325-5555 FAX: 937/325-0859 FAX: 937/325-2229

IMPORTANT: All illustrations and specifications are subject to change without notice and any drawing dimensions may not be to scale. Machines shown with protective covers, guards, grates, maintenance panels or interlocking limit switches removed are for illustrative purposes only. All protective devices must be in place before power is connected to machine and before operation. All sales are subject to our prevailing terms and General Conditions of Sale. See DMMC #1281-9. SAFETY IS EVERYONE'S BUSINESS! Safe operations are profitable operations. Write or phone today for your free copy of our publication #369: KELLY DUPLEX PROCESSING MACHINERY HAZARD WARNINGS. **6** The Duplex Mill & Mig. Co., 1998 Page 3 of 8

### Model No. 4 Vertical Mixer

9" Screw Feeder Inlet 69196-H15400, May 1999 (#72-200-60-12)





The key component of a vertical spiral mixer is the spiral. The views shown here illustrate the stepped pitch mixer spiral permitting gentle pickup of fine materials in the bottom of the mixer downtube loading area. Material is then gently accelerated to the top of the mixer where the top spiral flinger spreads it in a uniform 360 degree pattern. Note the heavy-duty construction at the top, or drive end, of the spiral. This is an example of construction features that provide for long machine life in daily service.

## THE DUPLEX MILL & MANUFACTURING CO.415 SIGLER ST., P.O. BOX 1266, SPRINGFIELD, OH45501-1266USAEmail: sales@dmmc.comHome Page: http://www.dmmc.com

TEL: 937/325-5555 FAX: 937/325-0859 FAX: 937/325-2229

IMPORTANT: All illustrations and specifications are subject to change without notice and any drawing dimensions may not be to scale. Machines shown with protective covers, guards, grates, maintenance panels or interlocking limit switches removed are for illustrative purposes only. All protective devices must be in place before power is connected to machine and before operation. All sales are subject to our prevailing terms and General Conditions of Sale. See DMDC #1281-9. SAFETY IS EVERYONE'S BUSINESS! Safe operations are profitable operations. Write or phone today for your free copy of our publication #369: KELLY DUPLEX PROCESSING MACHINERY HAZARD WARNINGS. **6** The Duplex Mill & Mfg. Co., 1998 Page 4 of 8



### Model No. 4 Vertical Mixer

9" Screw Feeder Inlet 69196-H15400, May 1999 (#72-200-60-12)



Overall view of vertical mixer illustrates 10" rack and pinion discharge gate and force feed inlet in down tube just 6" above the floorplate. V-belt drive is shown at the top.

THE DUPLEX MILL & MANUFACTURING CO.415 SIGLER ST., P.O. BOX 1266, SPRINGFIELD, OH45501-1266USAEmail: sales@dmmc.comHome Page: http://www.dmmc.com

TEL: 937/325-5555 FAX: 937/325-0859 FAX: 937/325-2229

IMPORTANT: All illustrations and specifications are subject to change without notice and any drawing dimensions may not be to scale. Machines shown with protective covers, guards, grates, maintenance panels or interlocking limit switches removed are for illustrative purposes only. All protective devices must be in place before power is connected to machine and before operation. All sales are subject to our prevailing terms and General Conditions of Sale. See DMMC #1281-9. SAFETY IS EVERYONE'S BUSINESS! Safe operations are profitable operations. Write or phone today for your free copy of our publication #369: KELLY DUPLEX PROCESSING MACHINERY HAZARD WARNINGS. **6** The Duplex Mill & Mfg. Co., 1998 **Page 5 of 8** 



#### Model No. 4 Vertical Mixer

9" Screw Feeder Inlet 69196-H15400, May 1999 (#72-200-60-12)



The vertical mixer spiral is force fed with a 9" screw feeder directly connected to the mixer downtube 6" above floor level. The 24" x 48" x 45 degree inlet hopper provides for convenient and metered loading of the mixer batch. The top of the hopper is located just 28" above floor level




## THE DUPLEX MILL & MANUFACTURING CO.415 SIGLER ST., P.O. BOX 1266, SPRINGFIELD, OH45501-1266USAEmail: sales@dmmc.comHome Page: http://www.dmmc.com

TEL: 937/325-5555 FAX: 937/325-0859 FAX: 937/325-2229

IMPORTANT: All illustrations and specifications are subject to change without notice and any drawing dimensions may not be to scale. Machines shown with protective covers, guards, grates, maintenance panels or interlocking limit switches removed are for illustrative purposes only. All protective devices must be in place before power is connected to machine and before operation. All sales are subject to our prevailing terms and General Conditions of Sale. See DMMC #1281-9. SAFETY IS EVERYONE'S BUSINESS! Safe operations are profitable operations. Write or phone today for your free copy of our publication #369: KELLY DUPLEX PROCESSING MACHINERY HAZARD WARNINGS. **6** The Duplex Mill & Mfg. Co., 1998 Page 6 of 8

### Model No. 4 Vertical Mixer

9" Screw Feeder Inlet 69196-H15400, May 1999 (#72-200-60-12)



The maintenance panel in the mixer cone with a protective interlocking limit switch, the mixer discharge gate in the bottom of the cone and the installed Padlockable Protective Interlocking Electrical Control Switch are illustrated in these views of the vertical mixer.



THE DUP

415 SIGLER ST., P.O. BOX 1266, SPRINGFIELD, OH45501-1266USAEmail: sales@dmmc.comHome Page: http://www.dmmc.com

FAX: 937/325-0859 FAX: 937/325-2229

IMPORTANT: All illustrations and specifications are subject to change without notice and any drawing dimensions may not be to scale. Machines shown with protective covers, guards, grates, maintenance panels or interlocking limit switches removed are for illustrative purposes only. All protective devices must be in place before power is connected to machine and before operation. All sales are subject to our prevailing terms and General Conditions of Sale. See DMMC #1281-9. SAFETY IS EVERYONE'S BUSINESS! Safe operations are profitable operations. Write or phone today for your free copy of our publication #369: KELLY DUPLEX PROCESSING MACHINERY HAZARD WARNINGS. **6** The Duplex Mill & Mfg. Co., 1998 Page 7 of 8

### Model No. 4 Vertical Mixer

9" Screw Feeder Inlet 69196-H15400, May 1999 (#72-200-60-12)



Transportation of a vertical mixer is usually accomplished economically through the use of a contract carrier. In these views the vertical mixer and screw feeder are shown loaded on a flat bed truck and tarped for transportation.



THE DUPLEX MILL & MANUFACTURING CO.415 SIGLER ST., P.O. BOX 1266, SPRINGFIELD, OH45501-1266USAEmail: sales@dmmc.comHome Page: http://www.dmmc.com

TEL: 937/325-5555 FAX: 937/325-0859 FAX: 937/325-2229

IMPORTANT: All illustrations and specifications are subject to change without notice and any drawing dimensions may not be to scale. Machines shown with protective covers, guards, grates, maintenance panels or interlocking limit switches removed are for illustrative purposes only. All protective devices must be in place before power is connected to machine and before operation. All sales are subject to our prevailing terms and General Conditions of Sale. See DMMC #1281-9. SAFETY IS EVERYONE'S BUSINESS! Safe operations are profitable operations. Write or phone today for your free copy of our publication #369: KELLY DUPLEX PROCESSING MACHINERY HAZARD WARNINGS. **6** The Duplex Mill & Mfg. Co., 1998 Page 8 of 8